

# TUDOR CLAIR DE ROSE TUDOR GLAMOUR TUDOR CLASSIC



 $\mathfrak{B}$ 

# **UDOR**

TUDOR CLAIR DE ROSE TUDOR GLAMOUR TUDOR CLASSIC

# CONTENTS

GENERAL INFORMATION	5
WATERPROOFNESS	7
BASIC FUNCTIONS	10
CLAIR DE ROSE	16
GLAMOUR DOUBLE DATE	18
GLAMOUR, CLASSIC DATE-DAY	20
GLAMOUR, CLASSIC DATE	24
MAINTENANCE & GUARANTEE	26
WORLDWIDE SERVICE NETWORK	28



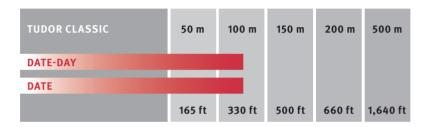
All TUDOR models bear the Swiss Made quality label.

They are equipped with a self-winding mechanical movement, and feature a synthetic sapphire crystal and a screw-down winding crown, to ensure perfect waterproofness.

To ensure that your TUDOR watch remains in perfect working order for many years, please read this document carefully.

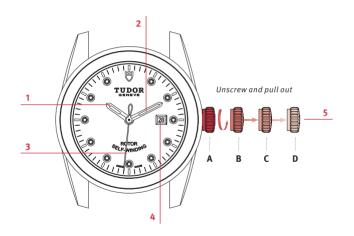


TUDOR CLAIR DE ROSE	50 m	100 m	150 m	200 m	500 m
CLAIR DE ROSE					
TUDOR GLAMOUR	50 m	100 m	150 m	200 m	500 m
DOUBLE DATE					
DATE-DAY					
DATE					
	165 ft	330 ft	500 ft	660 ft	1,640 ft



#### **BASIC FUNCTIONS**

TUDOR 🖱



10

# Кеу

- 1. Hour hand
- 2. Minute hand
- 3. Seconds hand
- 4. Date window
- 5. Winding crown

# Winding crown

- A. Screwed-down position
- B. Manual winding
- C. Date-setting
- D. Time-setting

# **SCREWED-DOWN POSITION [position A]**

Your TUDOR watch is equipped with a screw-down crown. Once this is fully screwed down against the case, your watch is guaranteed waterproof.

# MANUAL WINDING [position B]

A watch equipped with a self-winding mechanical movement is wound automatically by wrist movements alone. To ensure optimum winding, wear your watch daily. Before you first use the watch or if it has stopped, you will need to wind it manually by unscrewing the crown and turning it clockwise; the other direction is inactive. After performing the operation, gently press in the crown while turning it gradually clockwise, and screw it down carefully against the case in order to preserve your watch's waterproofness.

Once wound, and without being worn, the Clair de Rose, Glamour and Classic models have a power reserve of approximately 38 hours. The Glamour Double Date has a power reserve of approximately 42 hours.

# DATE-SETTING [position C]

In order to adjust the date, unscrew the crown and pull it out to the second notch. Then turn it clockwise, or anticlockwise on your Glamour Double Date, until the desired date appears in the window. The date is corrected when the hands pass midnight. During this operation, your watch will keep running.

You are advised not to correct the date between 20:00 and 02:00. If the date is corrected between these times, the date will not change at midnight, but 24 hours later.

# TIME-SETTING [position D]

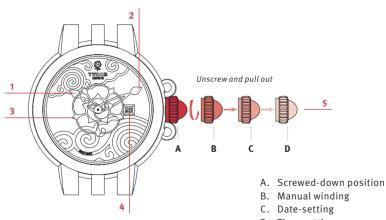
In order to adjust the time, unscrew the crown and pull it out to the last notch. Then turn it in either direction until the hands indicate the correct time. The seconds hand is stopped during this operation. To synchronize the seconds hand and minute hand, the fine adjustment must be performed in an anticlockwise direction.

If the watch has stopped, take care not to confuse midday and midnight during this operation. Move the hands forward to 12 o'clock; if the date changes, then it is midnight.

After each operation, remember to push the crown back in and screw it back down carefully against the case, in order to preserve your watch's waterproofness.

#### CLAIR DE ROSE

#### TUDOR CLAIR DE ROSE 🖱



D. Time-setting

Ø 34 mm, TUDOR calibre 2824, waterproof to 100 metres (330 feet). Ø 30 mm, Ø 26 mm, TUDOR calibre 2671, waterproof to 100 metres (330 feet).

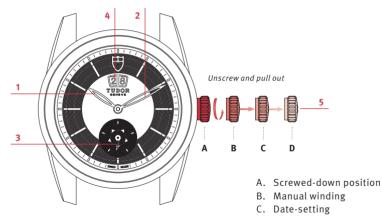
Date (window-type display), crown guard, domed sapphire crystal.

## Кеу

- 1. Hour hand
- 2. Minute hand
- 3. Centre seconds hand
- 4. Date window
- 5. Winding crown

For any other adjustments to your watch, refer to the "BASIC FUNCTIONS" section on page 10.

#### DOUBLE DATE



D. Time-setting

Ø 42 mm, TUDOR calibre 2892 with additional mechanism for a double date display and a small seconds counter, waterproof to 100 metres (330 feet).

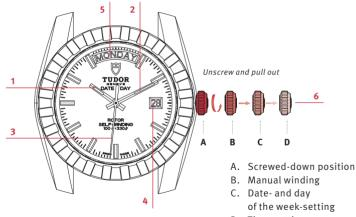
Date (double window-type display), small seconds hand, domed sapphire crystal.

# Кеу

- 1. Hour hand
- 2. Minute hand
- 3. Small seconds hand
- 4. Date window
- 5. Winding crown

For any other adjustments to your watch, refer to the "BASIC FUNCTIONS" section on page 10.

#### DATE-DAY



D. Time-setting

Ø 41 mm, Ø 39 mm, TUDOR calibre 2834, waterproof to 100 metres (330 feet).

Date (window-type display), day of the week function.

# Кеу

- 1. Hour hand
- 2. Minute hand
- 3. Seconds hand
- 4. Date window
- 5. Day of the week window
- 6. Winding crown

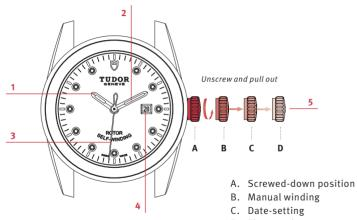
# **DAY OF THE WEEK FUNCTION [position C]**

In order to adjust the day of the week, unscrew and pull the crown out to the second notch. Then turn it anticlockwise until the desired day appears in the window.

After each operation, remember to push the crown back in and screw it back down carefully against the case, in order to preserve your watch's waterproofness.

For any other adjustments to your watch, refer to the "BASIC FUNCTIONS" section on page 10.

DATE



D. Time-setting

Ø 38 mm, Ø 36 mm, TUDOR calibre 2824, waterproof to 100 metres (330 feet). Ø 31 mm, Ø 28 mm, Ø 26 mm, TUDOR calibre 2671, waterproof to 100 metres (330 feet).

Date (window-type display).

# Кеу

- 1. Hour hand
- 2. Minute hand
- 3. Seconds hand
- 4. Date window
- 5. Winding crown

For any other adjustments to your watch, refer to the "BASIC FUNCTIONS" section on page 10.

Thanks to TUDOR's expertise, your watch will require very little day-to-day care.

However, you can maintain the shine on your watch and its metal bracelet by using a microfibre cloth. You can also wash it from time to time, using a soft brush and soapy water.

Before performing these operations, check that the crown is properly screwed down against the case, in order to guarantee your watch's waterproofness.

To help conserve your leather or fabric strap, we recommend protecting it from water and moisture.

Your TUDOR watch is covered by a 2-year international guarantee.

The guarantee card that accompanies your watch must be properly completed, signed and dated by the Official TUDOR Retailer at the time of purchase.

The guarantee does not cover normal wear of components, or damage caused by accident or mishandling, or the loss or theft of your watch.

Any modification of your watch by the addition of non-original parts, or the substitution of parts with non-original parts, will void your guarantee.

TUDOR watches are sold only by Official TUDOR Retailers.

Each TUDOR watch is a complex precision mechanism and, as such, requires periodic servicing and maintenance to guarantee optimum performance.

Expert TUDOR servicing can be carried out via any of the Official Retailers and Service Centres in the extensive ROLEX or TUDOR service network. This worldwide network spans five continents and is staffed by highly skilled watchmakers trained to respond to all your service needs.

Please contact your ROLEX Affiliate for an up-to-date list of TUDOR Official Retailers and Service Centres for your region.

### TUDORWATCH.COM



